INDEX		
SHEET NO.	SUBJECT	SUPERSEDES
1	Pavement Corrugations, Index and General Notes	606-SHCG-01
2	Shoulder Corrugations, HMA	606-SHCG-02
3	Shoulder Corrugations, PCCP	606-SHCG-03
4	Shoulder Corrugation Limits: Entrance and Exit Ramps	606-SHCG-04
5	Shoulder Corrugation Limits for Approaches and Median Crossovers	606-SHCG-05 & 06
6	Centerline Rumble Stripes	606-SHCG-07
7	Edgeline Rumble Stripes	606-SHCG-08
8	Shoulder Rumble Strips (Undivided Highway)	606-SHCG-10
9	Rumble Strip Limits: Intersection, Drive, Bridge, or Railroad	606-SHCG-09 & 11

### **GENERAL NOTES:**

- 1. Shoulder corrugations use a conventional millled pavement corrugation pattern.
- 2. Rumble strips and rumble stripes use a sinusoidal milled pavement corrugation pattern.

### INDIANA DEPARTMENT OF TRANSPORTATION

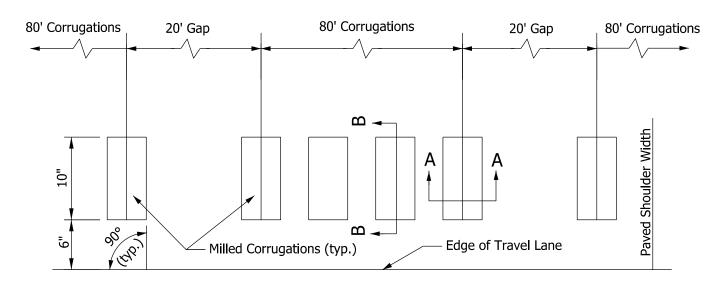
PAVEMENT CORRUGATIONS, INDEX AND GENERAL NOTES

EFFECTIVE FOR LETTINGS ON OR AFTER 03-01-23

RECURRING PLAN DETAIL NO.

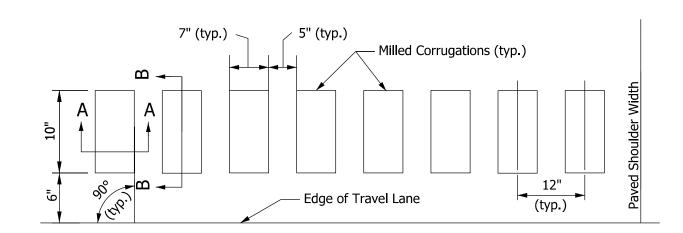
606-T-234d

Sheet 01 of 09

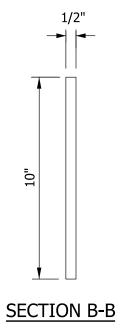


# Surface SECTION A-A

# INTERMITTENT INSTALLATION PLAN VIEW



# CONTINUOUS INSTALLATION PLAN VIEW



## NOTES:

- 1. Continuous corrugation installation shall be used on interstates and intermittent installation shall be used on all other facilities.
- 2. Refer to Sheet 3 for corrugation instructions for HMA shoulders adjacent to a widened PCCP outside lane.

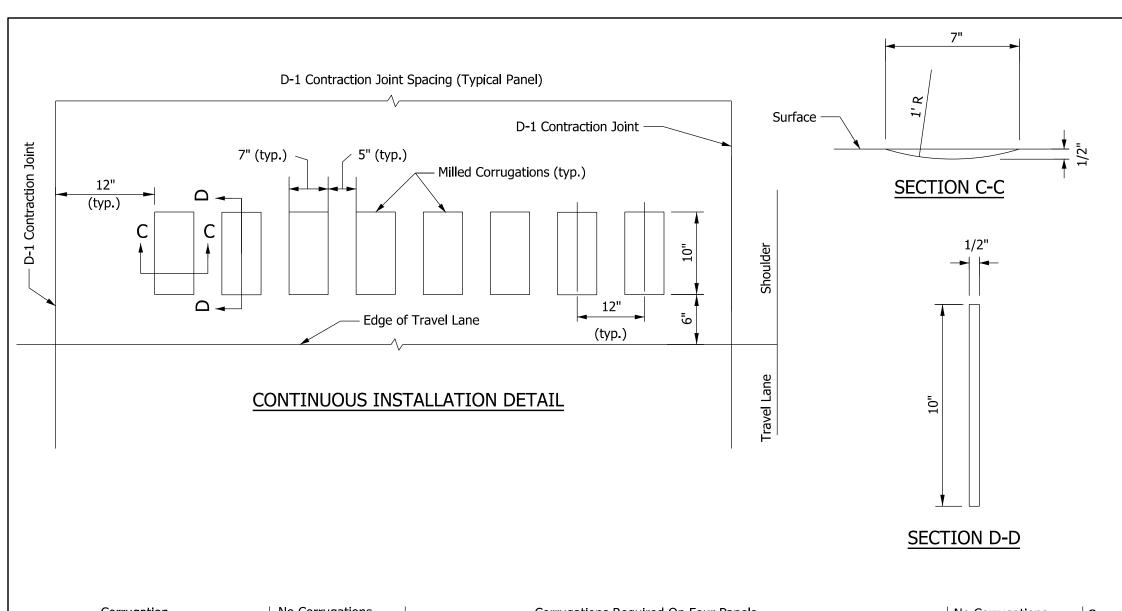
INDIANA DEPARTMENT OF TRANSPORTATION

SHOULDER CORRUGATIONS, HMA

EFFECTIVE FOR LETTINGS ON OR AFTER 03-01-23

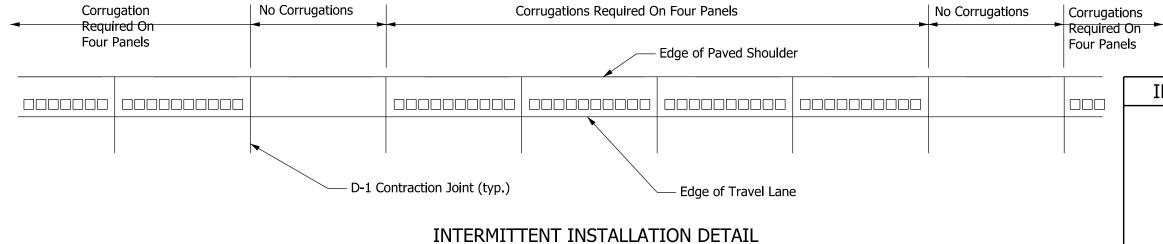
RECURRING PLAN DETAIL NO. 606-T-234d

Sheet 02 of 09



### NOTES:

- 1. Continuous corrugations shall be required on every PCCP shoulder panel on interstates. Intermittent corrugations shall be required for all other facilities.
- 2. On facilities with a widened outside PCCP lane, the corrugations shall be installed on the portion of the PCCP located outside the edge of travel lane and in accordance with this sheet.



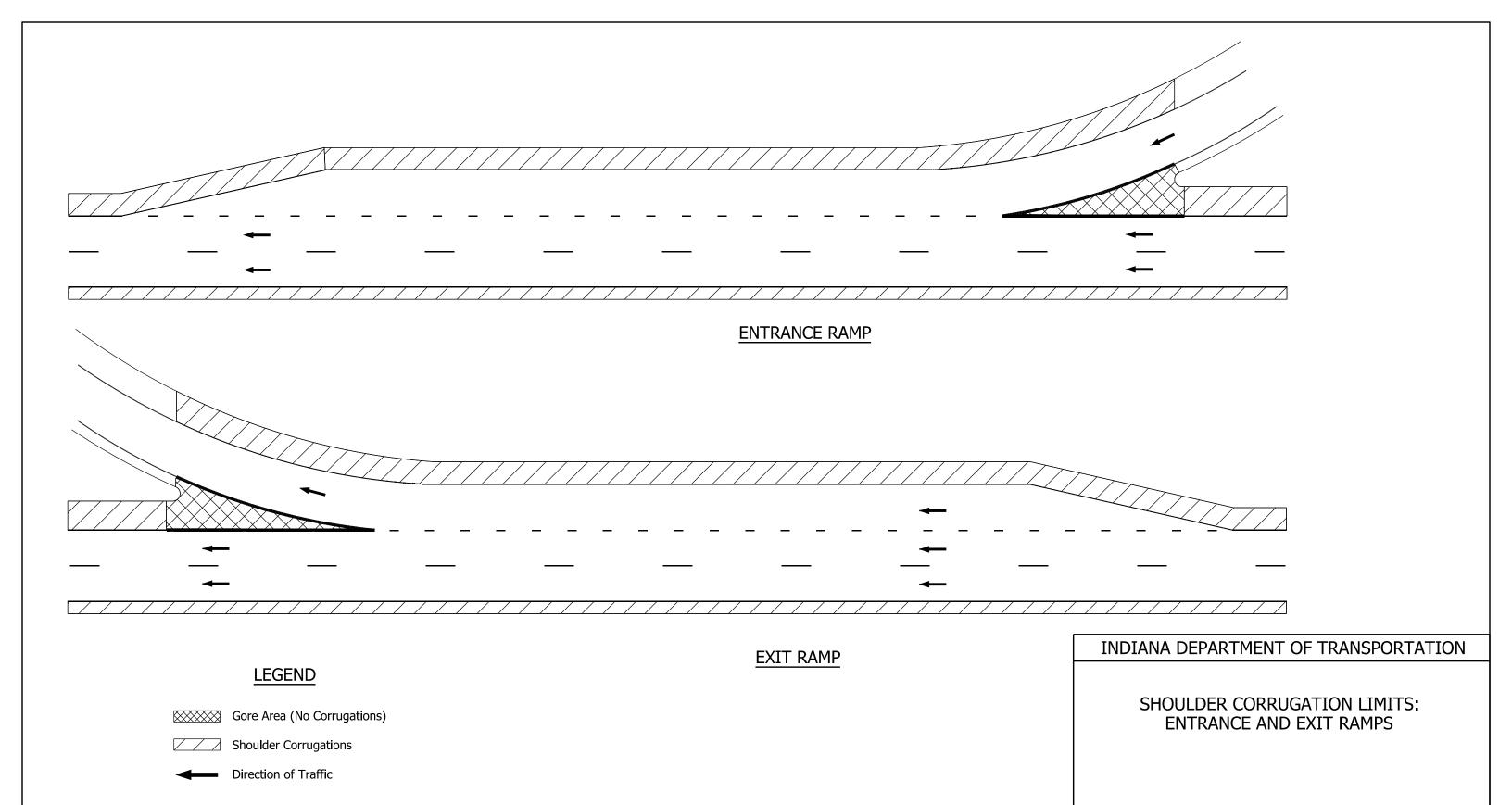
INDIANA DEPARTMENT OF TRANSPORTATION

SHOULDER CORRUGATIONS, PCCP

EFFECTIVE FOR LETTINGS ON OR AFTER 03-01-23

RECURRING PLAN DETAIL NO. 606-T-234d

Sheet 03 of 09

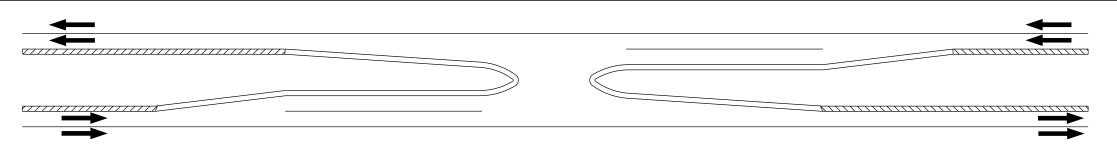


EFFECTIVE FOR LETTINGS ON OR AFTER 03-01-23

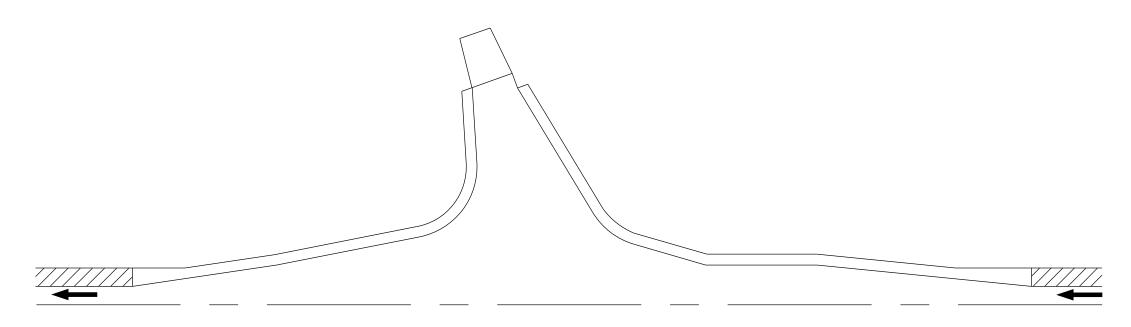
RECURRING PLAN DETAIL NO.

606-T-234d

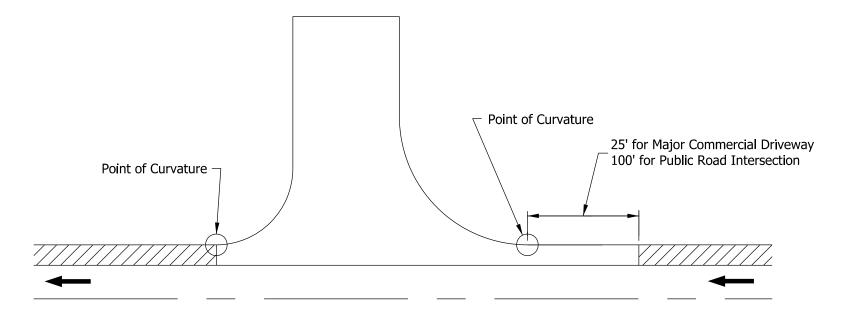
Sheet 04 of 09



### MEDIAN CROSSOVER / LEFT TURN LANE



### APPROACH WITH RIGHT TURN LANE



### APPROACH WITHOUT RIGHT TURN LANE

### <u>LEGEND</u>

Shoulder Corrugations

**→** Direction of Traffic

### INDIANA DEPARTMENT OF TRANSPORTATION

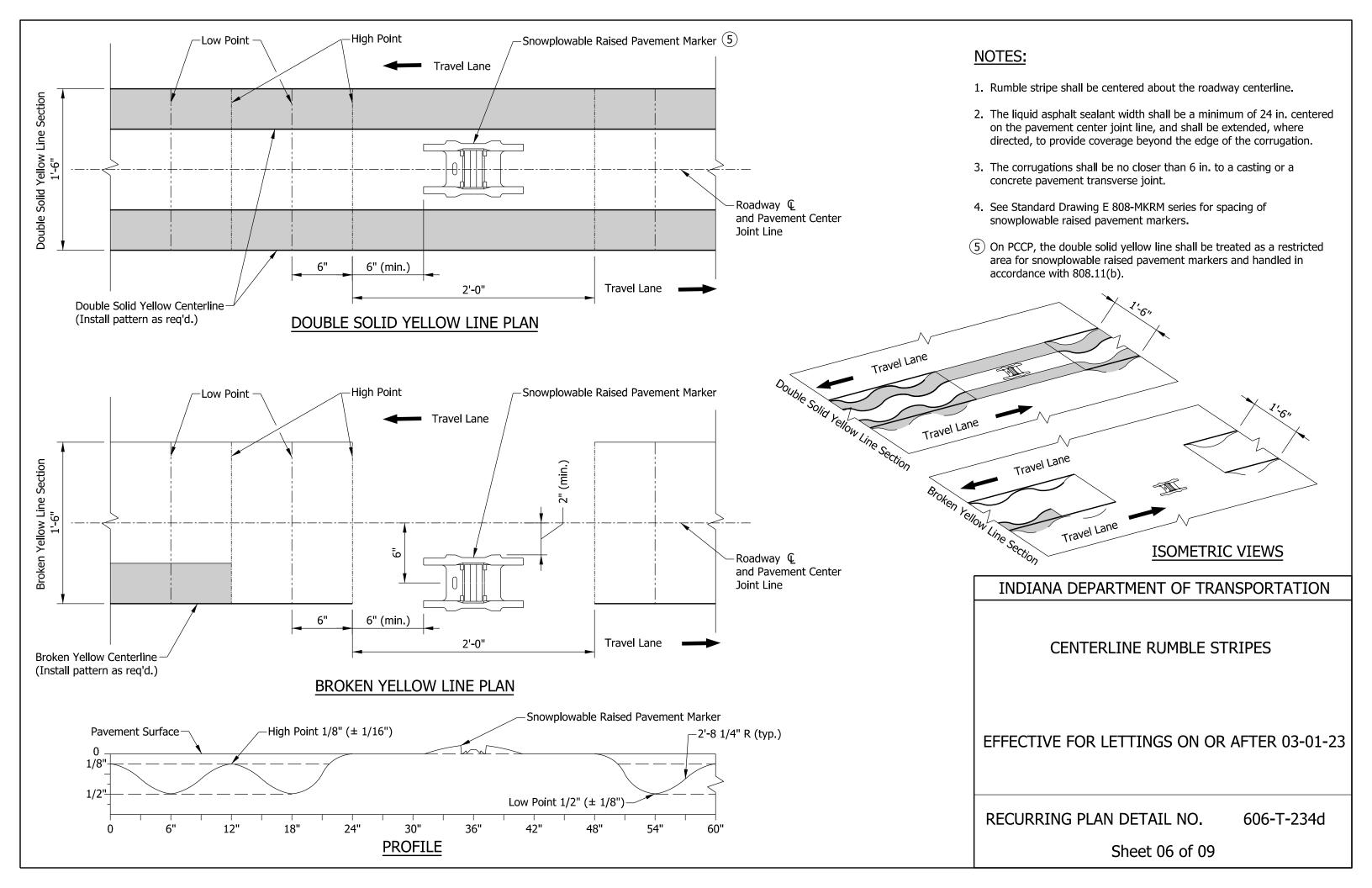
SHOULDER CORRUGATION LIMITS FOR APPROACHES AND MEDIAN CROSSOVERS

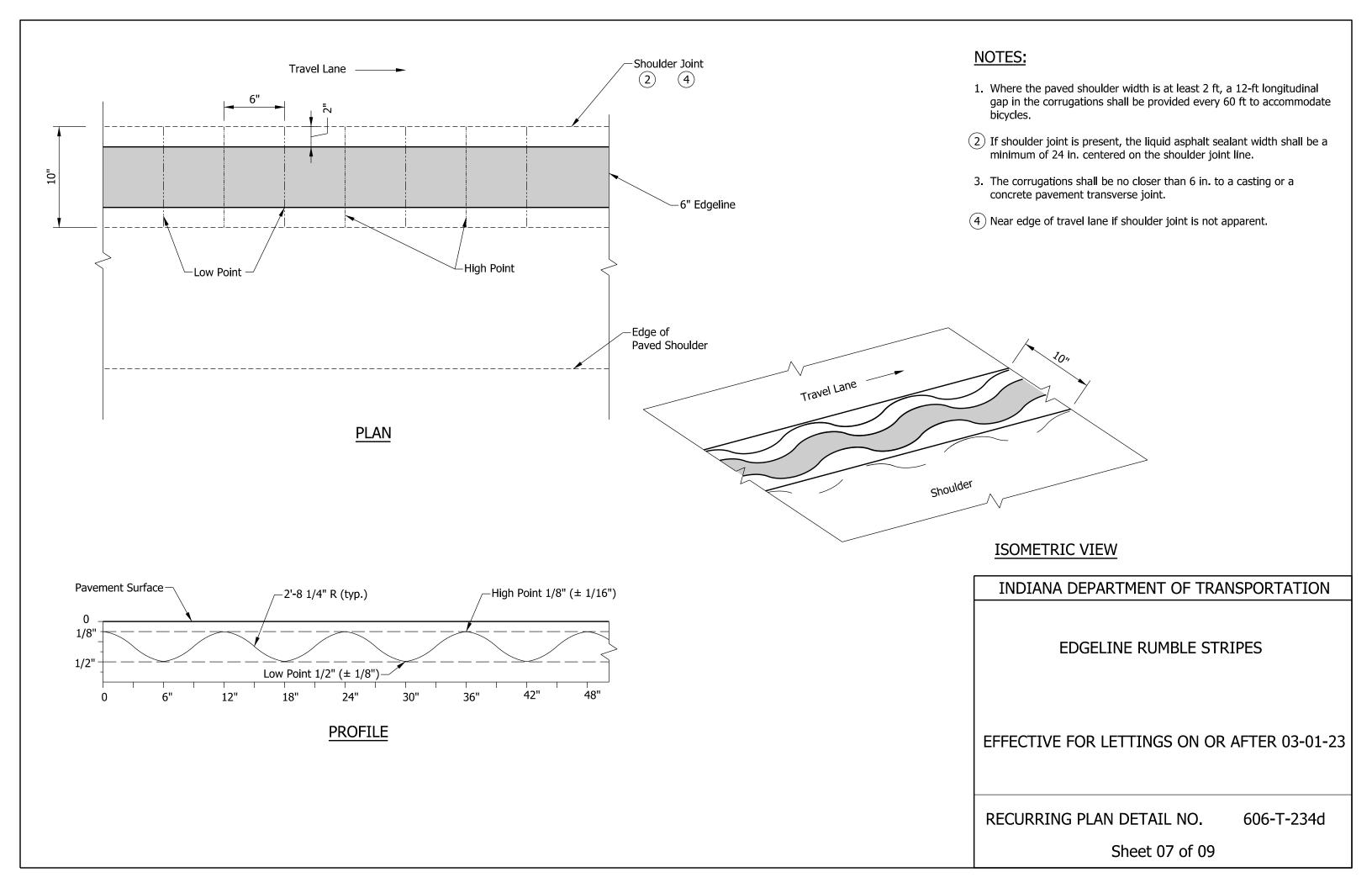
EFFECTIVE FOR LETTINGS ON OR AFTER 03-01-23

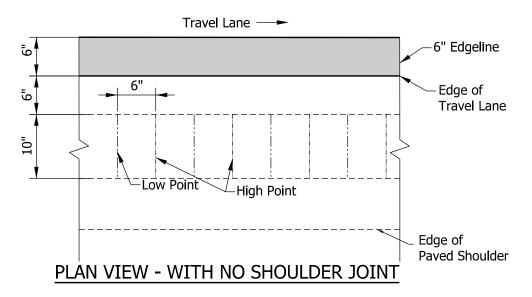
RECURRING PLAN DETAIL NO.

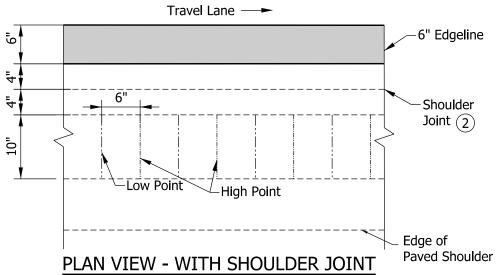
606-T-234d

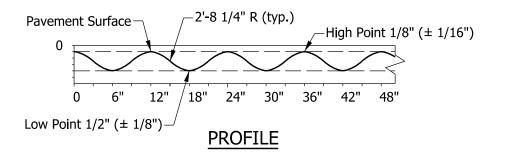
Sheet 05 of 09

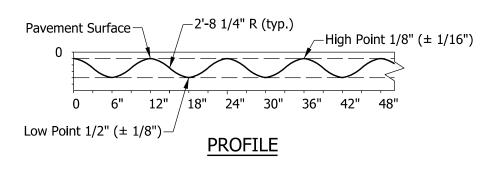


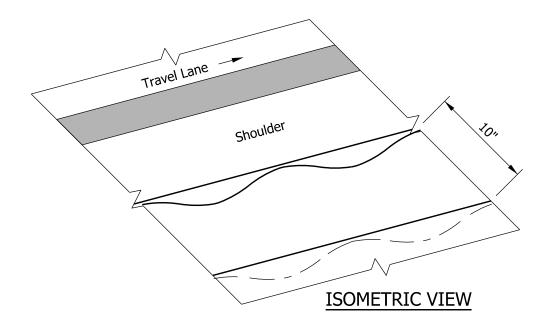












### NOTES:

- 1. Where the paved shoulder width is at least 3 ft, a 12 ft longitudinal gap in the corrugations shall be provided every 60 ft to accommodate bicycles.
- (2) The liquid asphalt sealant width shall be a minimum of 24 in. centered on the shoulder joint line.
- 3. The corrugations shall be no closer than 6 in. to a casting.

### INDIANA DEPARTMENT OF TRANSPORTATION

SHOULDER RUMBLE STRIPS (UNDIVIDED HIGHWAY)

EFFECTIVE FOR LETTINGS ON OR AFTER 03-01-23

RECURRING PLAN DETAIL NO.

606-T-234d

Sheet 08 of 09

